RECHARGEA

25.6V

150Ah

LiFePO₄

3840Wh

24LFP150P

SPECIFICATIONS

Ingress Protection Rating

Series Connection

Parallel Connection

Barcode

Rechargeable Lithium Iron Phosphate Battery

SI ECII ICATIONS	
Nominal Voltage	25.6V
Nominal Capacity @5hr Rate	150Ah
Watt-hour	3840Wh
Dimensions	
Length	532 ± 3mm
Width	208 ± 3mm
Height	215 ± 3mm
Overall Height	218.5 ± 3mm
Weight	27.32kg
Internal Resistance (at 1KHz)	≤15mΩ
Charge @25°C	
Standard Charge Current	40A
Maximum Charge Current	150A
Max Charge Voltage	29.2V
Discharge @25°C	
Standard Discharge Current	40A
Max. Continuous Discharge	150A
Cut-off Voltage	16.8V
Cell Used	IFP48173166-150Ah
Assembly	8S1P-Pris
Cycle Life (±0.5C, 25°C)	
100% DoD	≥2000 cycles
80% DoD	≥4000 cycles
50% DoD	≥5000 cycles
Operating Temperature	
Charge	0°C ~ +45°C
Discharge	−20°C ~ +60°C
Storage	−20°C ~ +45°C
Operating Humidity Range	5% – 85%
Case Material	UL94 V-0
Termination	F18 (M8 Bolt)



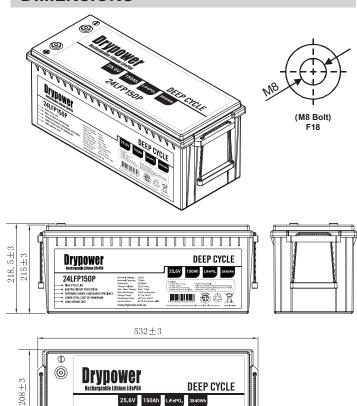




Upright orientation only - Drypower Rechargeable Lithium batteries with prismatic LiFePO4 cells inside should only be used and mounted in an upright position for the best service life.

DIMENSIONS

⊚



24LFP150P

Page 1

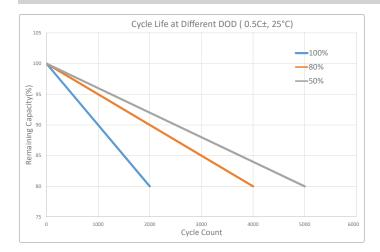
IP64

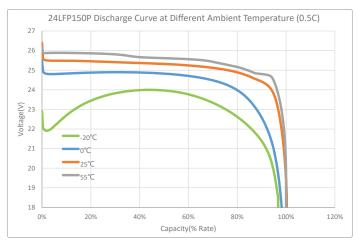
Up to 2S

No

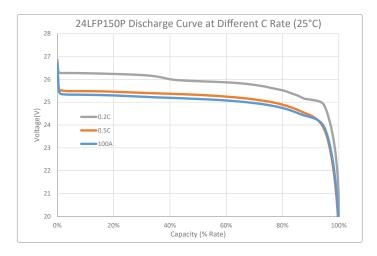
9319632530726

CHARACTERISTICS CHARTS





24LFP150P Charging Characteristic(25°C@0.5C) 76 74 72 27 70 Volta 26 66 62 0% 20% 60% 80% 100% 120% Capacity (% Rate)



FEATURES & BENEFITS



Long Service Life

>2000 cycles @100% DoD (25°C) to 80% of original capacity - longer service life than SLA to reduce maintenance costs.



High Energy Density - More Power p/kg

Higher total system capacity and superior utilisation (full 100% DoD) to reduce overall system size and footprint.



Robust Enclosure

Enclosed in IP5x (dust resistant) or IP6x (dust tight) case with closed loop terminals - suitable for harsh environments.



Stable Chemistry & Built-in Circuit Protection IEC & UN38.3 Safety Certified at cell level and integrated BMS protection to ensure safety and prevent damage.



Lightweight

Approx. 1/2 the weight (or less) of equivalent in SLA means lower logistics costs and minimal OH&S concerns.



Superior Charge & Discharge Efficiency

Faster charge/discharge rates (C/2 LiFePO4 vs C/20 SLA) for higher power usage and less downtime when charging.



Wide Operating Temperature Tolerance

Suitable for use in a wider range of applications where ambient temperature is atypical: from -20°C up to +60°C.



Fully Recyclable Battery

An environmentally friendly battery option, with no lead or calcium that can leak into the environment.

BUILT-IN PROTECTION

All Drypower Rechargeable Lithium batteries adhere to strict safety guidelines by incorporating Battery Management Systems (BMS) that include protection components such as:

- Integrated Circuit (IC)
- Thermistor
- MOSFET
- Protection Circuit Module (PCM)
- Fuse

The BMS in each Drypower battery helps to:

- 1. Maintain safety for users.
- 2. Prevent damage to equipment and property.
- 3. Eliminate concerns about use of the wrong type of charger.
- 4. Minimise the risk of overdischarge causing damage.
- 5. Provide short circuit and overcharge protection.

CAUTIONS

- Do NOT short circuit, crush or disassemble.
- Do NOT heat or incinerate.
- Do NOT immerse in any liquid.
- Do NOT allow the battery to become overdischarged. If possible, isolate the battery when not in use.
- Do NOT leave the battery in a discharged state. Always recharge after use with a Drypower approved LiFePO4 charger.
- Store at 50% capacity. Recharge every 3 months. The storage area should be clean, cool, dry and ventilated.
- Maximum 4 units in series. No parallel connection allowed.

Performance may vary depending on application. All specifications are correct at time of creation. All specifications and operation conditions contained in this datasheet are subject to change or improvement without prior notice to the user. This data is for evaluation purposes only. No guarantee is intended or implied by this data. For clarification and updated information, please contact us • Nov2023